
WHEN A DRAGON MOVES IN SPECIAL WRITING PROJECTS



Developed by Cherry Carl
Illustrated by Ron Leishman

You'll Flip Over These!

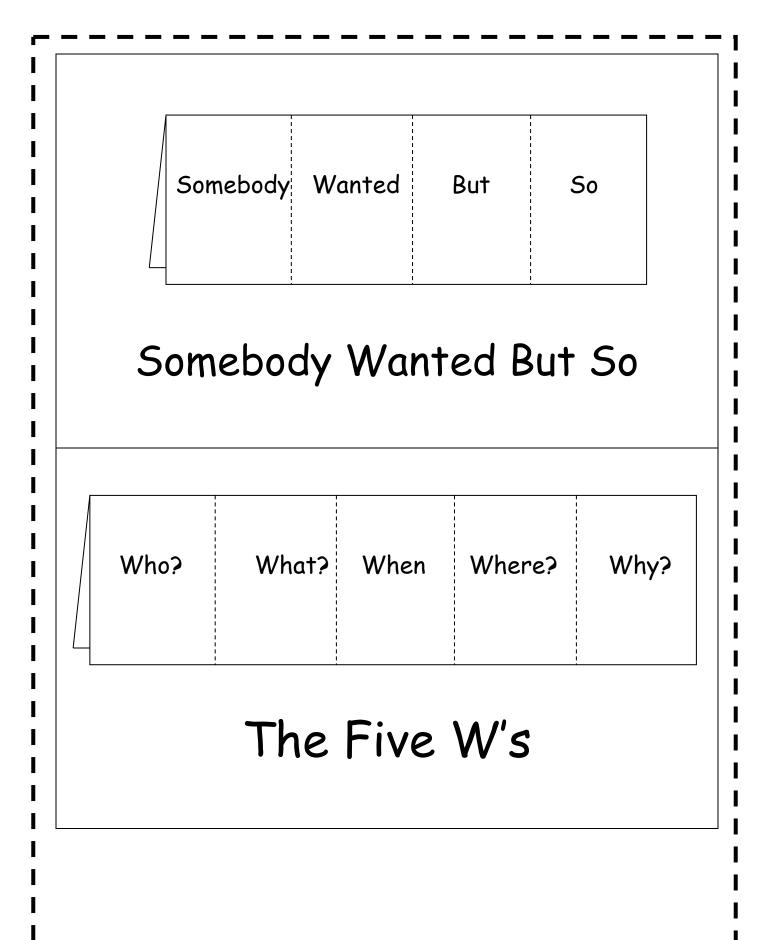
(Flip Books for summarizing and retelling)

First Next Then Finally

First, Next, Then, Finally

Character Setting Problem Solution

Character, Setting, Problem and Solution



Characters	Setting	Problems	Solution
A little boy	The family went	The dragon blew smoke	Order the dragon to
Sister	to the beach to play	and made dragon	leave until he learns
Mom	and have a picnic.	prints in the sand.	some manners.
dad		He ate the sandwiches,	
dragon		blew bubbles in the	
		lemonade and tasted	
		all the brownies.	
	i 		

Character, Setting, Problems, Solution Sample

Who, What, When, Where, Why and How?

Draw and write ideas for narrative/ story summary.

Who	
What	
When	
Where	
Why	
How	

Flap Book for Report Writing

Why?

- *Use Flap Books to teach organizational skills for report writing.
- *Facilitate paragraph writing with main idea and detail sentences.
- *Limit copying too much information from sources such as encyclopedias and the Internet.
- *Use a low risk method for learning how to do research.
- *Eliminate lost note cards!

How?

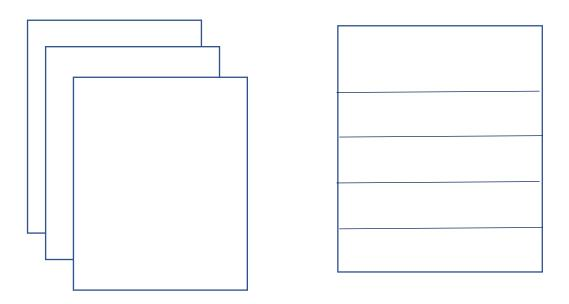
- *Student chooses the selected book. In this case, it is The Rainbow Fish.
- *Provide a pre-folded flap book for the student. Student writes the title on the top flap.
- *Student uses small Post-It Notes to record information/phrases for each flap.
- *Check to make sure that the notes fit each category. It's easy to move one to another flap. No erasing involved!
- *Write a paragraph for each flap. Write a topic sentence.

 Students can arrange the notes in the order they want them to appear in their paragraph.
- *Add artwork behind the completed flap book.
- *Publish the completed summary on the computer and save it to a Super Summaries document file. Print and share.

See the next page for directions on making the flap book.

Directions:

You will need three pieces of white printer paper. Line then up about an inch apart. Fold one end over to create extra flaps. Staple at the top.



When a Dragon Moves In			
By Jodi Moore			
Characters			
Setting			
Problem			
Solution			

When a Dragon Moves In Flap Book Sample

Students may draw or paint a large character from the story and then put the finished product on it.

When a Dragon Moves In


What does the dragon look like?

What are the good qualities of the dragon?

Who are the other characters in the story?

What problem does the dragon have?

What is the solution to the dragon's problem?



Dragon Cinquain

What is a cinquain?

A cinquain is a powerful poem that may be used by you, the poet, to paint a picture of a character from a story. Five lines portray different aspects of character development: appearance, actions, speech, and thought.

Line 1	Title	2 syllables
Line 2	Appearance	4 syllables
Line 3	Actions	6 syllables
Line 4	Speech	8 syllables
Line 5	Thought	2 syllables

Cinquain (cont.)


What does a cinquain look like?

Dragon

Fiery snout

Blows smoke and flies around "Listen to him roar" "Some sharp teeth"

My pet!



Dragon Acrostic Poem

What is an acrostic poem?

An acrostic poem is fairly simple to write and is sometimes referred to as a name or alphabet poem. Select a character from your story or novel. Write the letters of the name down the side of your paper so that it reads top to bottom. Each letter should be followed with a word or phrase about your subject that begins with that letter. It does not have to rhyme!

Acrostic Poem Sample

What does an acrostic poem look like?

Demanding

Roaring Raft

Appetite

Great news

Ocean friend

Nice feathers

Dragon Haiku

What is a haiku poem?

Haiku is a type of short form poetry that began in Japan. Japanese haiku contains three phrases on a 5, 7, 5 pattern of syllables with a seasonal focus that paints a mental picture of an event or place in nature, especially weather, seasons, and animals.

Dragon Haiku Sample

What does a haiku look like?

Perfect sandcastle

Dragon prints and feathers too

He's peeping at me

Dragon Limerick

What is a limerick?

A limerick is a five-line poem that is usually funny. Limericks use a AABBA rhyming pattern, which means that the first two lines rhyme with each other and the last line. The third and fourth lines are usually shorter and rhyme with each other.

Dragon Limerick Sample

What does a limerick look like?

There once was a boy in the sand
Who built a sandcastle so grand
That a dragon moved in
Settled in with a grin
And "Feed me!" was his first demand!